IOWA STATE POLICE ASSOCIATION

2023 ISPA Conference 10/11/2023

> Presenter Dan Cassady **Executive** Director

MFPRSI MUNICIPAL FIRE & POLICE RETIREMENT SYSTEM OF IOWA

TABLE OF CONTENTS

MFPRSI Profile	3
MFPRSI Benefit Profile	5
Recent MFPRSI Activities	
Financial/Investments	7
Benefit Plan	10
Legislative Activities	14
Management	16
25-Year Projections	19
Contact Us	21



MFPRSI PROFILE

- The system is an independent leader delivering promised retirement and disability benefits to eligible municipal firefighters and police officers through responsible stewardship of assets held in trust.
 - Created by Iowa General Assembly on January 1, 1992, under Iowa Code Chapter 411.
 - Consolidated fire and police retirement systems of 49 cities.
- Benefits include Service Retirement, Ordinary and Accidental Disability, Death Benefits, and Refunds.

MFPRSI PROFILE

Board of Trustees

Voting Members





Duane





Representative



Eric Snyder

Active Police Officer

Gaeta

Retired

Firefighter



Davenport Nickolas Schaul

> Representative Des Moines

Mallory Merritt

Representative

Jason Zilk

Firefighter Des Moines

Non-Voting Members



Representative

Nate Boulton

Senator

Senate **District 20** Matthew Rinker

Representative

House District 99



Senator **District 5**





MFPRSI BENEFIT PROFILE

Defined Benefit plan.

• Benefit determined by defined formula and ensures payment upon retirement.

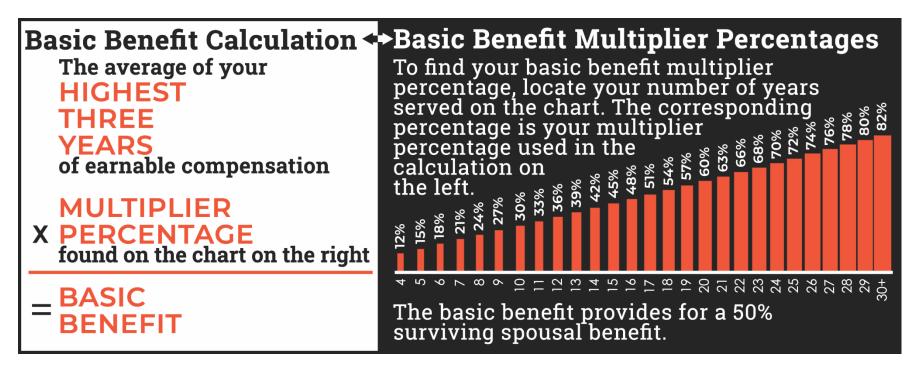
Member must be vested in order to be eligible to receive a Service Retirement.

 Vesting – Achieved upon completion of 4 years of membership service under the System or at age 55 while performing membership service.

Annual escalator (COLA).

MFPRSI MUNICIPAL FIRE & POLICE RETIREMENT SYSTEM OF IOWA

MFPRSI BENEFIT PROFILE





Financial/Investments

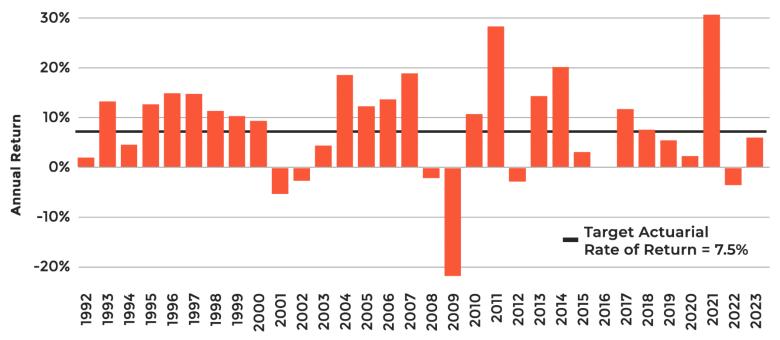
Total Assets & Performance

	Asset \$	FYTD	3 Years	5 Years	10 Years	Since Inception
Total Fund	\$3,203 M	6.0%	10.2%	7.6%	7.8%	7.8%

- Annualized performance (net of fees) as of June 30, 2023.
- Funded status as of July 1, 2023: 85%



Financial/Investments - Fiscal Year Performance 1992-2023



Fiscal Year



Financial/Investments

Effective July 1, 2023:

- Employer Contribution Rate decreased to 22.98% from 23.90%.
- Member Contribution Rate remained at 9.40%.

Effective July 1, 2024, Employer Contribution Rate will decrease from 22.98% to 22.66%.

Annual Normal Cost as of July 1, 2023: 17.48%.

- This is the actual cost for the benefits provided.
- The additional amounts contributed by the cities and members go toward paying the Unfunded Actuarial Accrued Liability (UAAL).

Benefit Plan

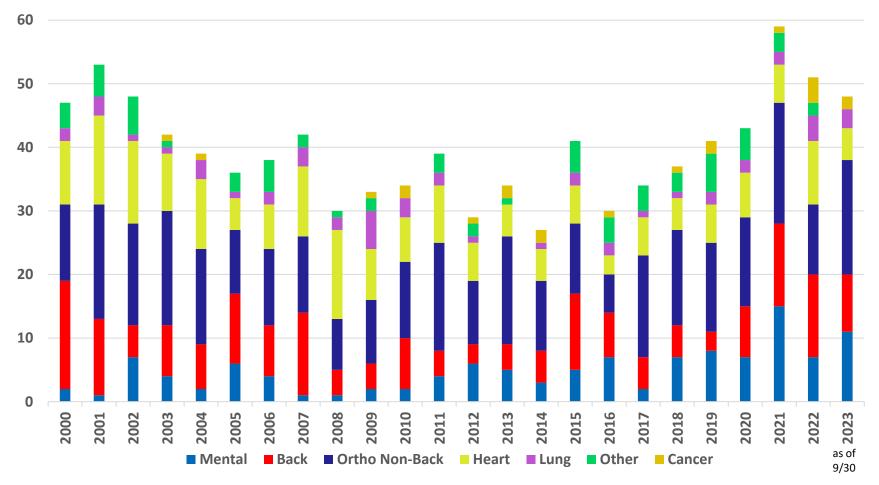
- 4,168 active members as of July 1, 2023.
 - Average age: 40.1 years
 - Average years of service: 12.8 years
 - Average active member salary: \$89,916
 - Average annual Service Retirement Benefit: \$63,504

As of June 30, 2023, 85% of retirees and beneficiaries reside in Iowa.

On a monthly basis the retirement system administers \$17 million in benefits to over 4,500 retirees & beneficiaries. DROP participation remains steady.

- 49% eligible members currently participate.
- Average DROP payout: \$157,241.

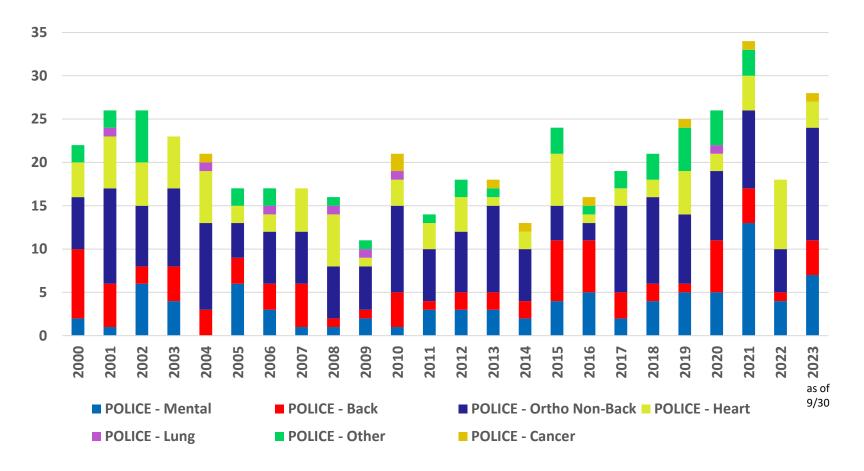
Benefit Plan - Disability By Type



MUNICIPAL FIRE & POLICE RETIREMENT SYSTEM OF IOWA

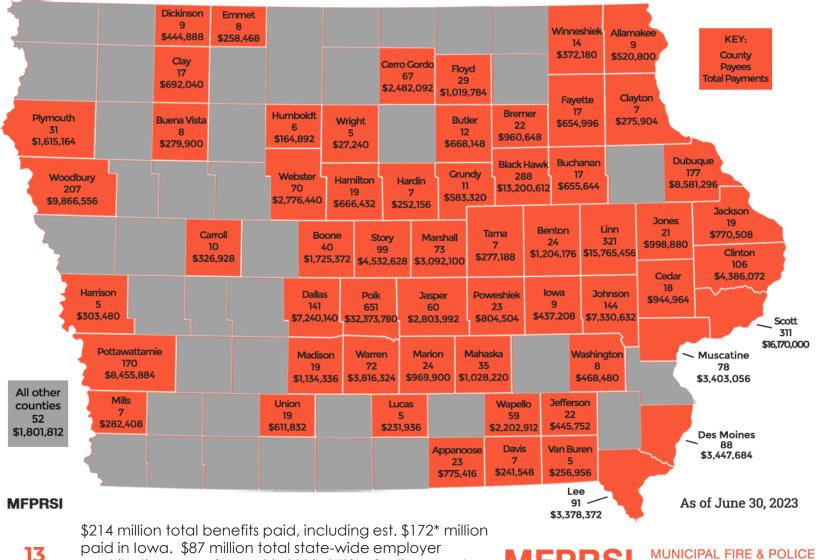
11

40 Police - Disabilities By Type



MUNICIPAL FIRE & POLICE RETIREMENT SYSTEM OF IOWA

Benefit Plan - Payees and Total Benefit Payments by County



contributions. As of June 30, 2023, 85%* of retirees and beneficiaries reside in Iowa.

MFPRSI MUI

MUNICIPAL FIRE & POLICE RETIREMENT SYSTEM OF IOWA

*Data includes regular payroll participants, MPOs, DROP, and refunds in the June 30, 2023, payroll.

Legislative Activities

<u>Senate File 418 (SF 418)</u> was signed into law by Governor Kim Reynolds on May 5, 2023.

- SF 418 applies to investments in entities controlled by the Chinese government or military and designated by the US government as entities in which investments are restricted.
 - MFPRSI will adhere to the new law and direct its investment firms to divest direct investments from the designated companies.

Legislative Activities

Fire & Police Contribution

- State of Iowa Contribution options:
 - \$13.3M one-time contribution, equaling original 3.79% commitment.
- OR \$15M over next 3 years.
 - Matches state contribution to POR: \$5M/year.

Assuming a state contribution of 3.79%, the state shortfall through June 30, 2023, has been \$203M with a direct impact to the cities of \$171M and a direct impact to MFPRSI of \$32M.

- The impact to MFPRSI has been \$150M with investment earnings.
- For FY 2023, the state contribution would have been \$13.3M and a direct reduction of employer contributions.

Management

<u>My411</u>

- Offers online account access to MFPRSI's members.
- Members can currently view a snapshot of their retirement account and access various pension documents.
- If you have not signed up, contact our office by email (pensions@mfprsi.org) or by telephone (515.254.9200) to register and receive authorization code.
- Distributed annual statements to active members in March 2023.
 - The annual statements included authorization codes to get active membership signed up for My411.

Management

<u>Outreach</u>

- In-person Outreach meetings with a Senior Pension Officer.
- Provides opportunity for members to meet on an individual basis to discuss their retirement.
- Contact our office by email (pensions@mfprsi.org) or by telephone (515.254.9200) to schedule an appointment.



Management

Communications

- Brief pamphlets covering regular service retirement and disability retirement are available on the website.
- Various other publications, including annual report and newsletter, are also available on our website.
- Newsletter distributed to members twice per year. Next issue will be published in Winter/Spring 2024.

25-YEAR PROJECTIONS

Municipal Fire & Police Retirement System of Iowa

Forecast of Contribution Rates and Funded Status

(Amounts in Thousands)

Valuation Date	7/1/2023	7/1/2024	7/1/2025	7/1/2026	7/1/2027	7/1/2028	7/1/2029	7/1/2030	7/1/2031	7/1/2032	7/1/2033	7/1/2034	7/1/2035	
Actual Prior Year														
Investment Return on As														
- Market Value	N/A	7.50%	7.50%	7.50%	7.50%	7.50%	7.50%	7.50%	7.50%	7.50%	7.50%	7.50%	7.50%	
- Actuarial Value	N/A	7.78%	8.55%	4.98%	7.23%	7.50%	7.50%	7.50%	7.50%	7.50%	7.50%	7.50%	7.50%	
Covered Payroll	374,768	389,010	403,792	419,136	435,063	451,596	468,756	486,569	505,059	524,251	544,172	564,851	586,315	
Current Entry Age N	Jormal M	fethod												
25-Year Amortizatio	on Period	l of UAL												
Level Dollar, Closed	Layered	Amortiz	ation											
Actuarial Accrued Liability	3 801 949	3 942 732	4,074,953	4 209 370	4 345 782	1 183 959	4 623 631	4 764 494	4,901,301	5 038 038	5,174,217	5,309,293	5,442,655	
Liability	0,001,040	0,042,102	4,074,000	4,200,070	4,040,702	4,400,000	4,020,001	4,704,404	4,001,001	0,000,000				
Asset Values														
- Market Value			3,433,053						, ,	4,442,660	4,597,206	, ,	4,907,830	
- Actuarial Value	3,215,148	3,354,224	3,522,512	3,574,735	3,697,805	3,840,956	3,988,096	4,137,593	4,289,206	4,442,660	4,597,206	4,752,421	4,907,830	
Funded Ratio														
(Actuarial Value Assets)	84.57%	85.07%	86.44%	84.92%	85.09%	85.66%	86.25%	86.84%	87.51%	88.18%	88.85%	89.51%	90.17%	
Contribution Rates (% of	f Payroll)													
- Cities	22.66%	22.40%	21.39%	23.15%	23.15%	22.82%	22.50%	22.19%	21.81%	21.44%	21.08%	20.73%	20.39%	
- Members	9.40%	9.40%	9.40%	9.40%	9.40%	9.40%	9.40%	9.40%	9.40%	9.40%	9.40%	9.40%	9.40%	
- State	0.00%	0.00%	0.00%	0.00%	0.00%	0.00%	0.00%	0.00%	0.00%	0.00%	0.00%	0.00%	0.00%	
- Total	32.06%	31.80%	30.79%	32.55%	32.55%	32.22%	31.90%	31.59%	31.21%	30.84%	30.48%	30.13%	29.79%	
Actual Cities														
Contribution Rate	22.98%	22.66%	22.40%	21.39%	23.15%	23.15%	22.82%	22.50%	22.19%	21.81%	21.44%	21.08%	20.73%	
Assumptions and Data														
Interest Rate		7.5%	Non-In	vestment Ex	kpense Grov	vth 3	.0%							
Active Members			Census	s Data										
- Population Growth		0.2%		of July 1, 20	23									
- Average Age		40.1	Asset [
- Average Service		12.8	- As o	of July 1, 20	23									

MUNICIPAL FIRE & POLICE RETIREMENT SYSTEM OF IOWA

25-YEAR PROJECTIONS

Municipal Fire & Police Retirement System of Iowa

Forecast of Contribution Rates and Funded Status

(Amounts in Thousands)

Valuation Date	7/1/2036	7/1/2037	7/1/2038	7/1/2039	7/1/2040	7/1/2041	7/1/2042	7/1/2043	7/1/2044	7/1/2045	7/1/2046	7/1/2047	7/1/2048	_
Actual Prior Year Investment Return on As														
- Market Value	7.50%	7.50%	7.50%	7.50%	7.50%	7.50%	7.50%	7.50%	7.50%	7.50%	7.50%	7.50%	7.50%	
- Actuarial Value	7.50%	7.50%	7.50%	7.50%	7.50%	7.50%	7.50%	7.50%	7.50%	7.50%	7.50%	7.50%	7.50%	
Covered Payroll	608,595	631,722	655,727	680,645	706,509	733,357	761,224	790,151	820,177	851,343	883,694	917,275	952,131	
Current Entry Age Normal Method 25-Year Amortization Period of UAL														
Level Dollar, Closed			ation											
Actuarial Accrued														
Liability	5,573,621	5,701,433	5,819,429	5,931,940	6,037,896	6,136,118	6,225,308	6,304,035	6,370,729	6,423,666	6,460,955	6,480,523	6,486,582	
Asset Values														
- Market Value - Actuarial Value	, ,	5,217,029	5,367,327 5,367,327	5,515,094	, ,		, ,	6,006,220 6,006,220		6,214,315	, ,	6,384,005		
	5,062,699	5,217,029	5,307,327	5,515,094	5,644,605	5,770,262	5,091,145	6,006,220	0,114,301	6,214,315	6,304,702	6,384,005	6,450,557	
Funded Ratio (Actuarial Value Assets)	90.84%	91.50%	92.23%	92.97%	93.49%	94.04%	94.63%	95.28%	95.98%	96.74%	97.58%	98.51%	99.44%	
Contribution Rates (% of	Payroll)													
- Cities	19.72%	19.41%	17.00%	17.00%	17.00%	17.00%	17.00%	17.00%	17.00%	17.00%	17.00%	17.00%	17.00%	
- Members	9.40%	9.40%	9.40%	9.40%	9.40%	9.40%	9.40%	9.40%	9.40%	9.40%	9.40%	9.40%	9.40%	
- State - Total	0.00% 29.12%	0.00% 28.81%	0.00% 26.40%	0.00% 26.40%	0.00% 26.40%	0.00% 26.40%	0.00% 26.40%	0.00% 26.40%	0.00% 26.40%	0.00% 26.40%	0.00% 26.40%	0.00% 26.40%	0.00% 26.40%	
	20.1270	20.0170	20.1070	20.1070	20.1070	20.1070	20.1070	20.4070	20.4070	20.4070	20.4070	20.1070	20.1070	
Actual Cities Contribution Rate	20.39%	19.72%	19.41%	17.00%	17.00%	17.00%	17.00%	17.00%	17.00%	17.00%	17.00%	17.00%	17.00%	
Assumptions and Data														
Interest Rate		7.5%	Non-In Census	/estment Ex	pense Grow	/th 3	.0%							
Active Members - Population Growth		0.2%		of July 1, 202	23									
- Average Age		40.1	Asset D											
- Average Service		12.8	- As c	of July 1, 202	23									

MUNICIPAL FIRE & POLICE RETIREMENT SYSTEM OF IOWA

CONTACT US

We are located at: 7155 Lake Drive, Suite 201 West Des Moines, IA 50266

Office hours are 7:30 a.m. to 4:00 p.m., Monday through Friday.

Email	pensions@mfprsi.org
Website	www.mfprsi.org
Phone	515.254.9200
Toll-Free Phone	888.254.9200

